

CM800 Emergency Call System

Submittal Package as of 6/1/23

www.tektone.com

 Phone:
 828.524.9967

 Toll-Free:
 800.327.8466

 Sales:
 Option 2

 Tech Support:
 Option 3

324 Industrial Park Road Franklin, NC 28734 tektone@tektone.com Fax: 828.524.9968 Copyright © 2022 TekTone® Sound & Signal Mfg., Inc., All rights reserved.

No part of these publications may be copied without the express written permission of TekTone® Sound & Signal Mfg., Inc. The contents of these specification sheets are furnished for informational use only, are subject to change without notice, and should not be construed as a commitment by TekTone® Sound & Signal Mfg., Inc. TekTone® Sound & Signal Mfg., Inc. assumes no responsibility or liability for any errors or inaccuracies that may appear in this documentation.

TekTone, the TekTone logo, Tek-ALERT, Tek-BRIDGE, Tek-CALL, Tek-CARE, TekCD, Tek-CHECK-IN, Tek-COM, Tek-ENTRY, Tek-GUARD, Tek-MICRO, Tek-MMARS, Tek-PAGING, Tek-SAFE and Tek-STATUS are either registered trademarks or trademarks of TekTone® Sound & Signal Mfg., Inc. in the United States and/or other countries. All other trademarks are the property of their respective owners.



CM800-series Annunciators IL180 Specification Sheet

CM800 Emergency Call System • Rev. 18 - 4/2022

Features

- Modular design
- Protected markings
- Multiple use
- Up to 4 digits per lamp
- Vertical or horizontal mounting

Description

The CM800-series Annunciators are modular panels, permitting use in systems requiring from 16 to 344 annunciator lamps. The CM800 is suitable for use in emergency call, security alarm, services monitoring, and similar applications where visual and audible annunciation is required. (If audible indication is not needed, specify when ordering.) Identification markings are easily applied by dry transfer letter method or label maker.

Specifications

Power Required: 16 to 24 VAC or VDC Connections: Screw terminals

Housings: Flush mounting, OH200 Lamps available only in multiples of four.



CM800/20 Annunciator with AM800/36 Add-on Panel and OF202 Frame

Required Components

CM800-series Speaker Panel AM800-series Add-On Panel PK2019A Power & Control Unit

SS106 Transformer

Housing and Frame Chart for CM800

Number of Lamps	Flush	Width Cut-Out	Fi	rame	Width Overall
4 - 20	OH201	4-1/2"	0	F201	6-1/4"
24 - 56	OH202	8-1/2"		F202	10-1/4"
60 - 92	OH203	12-1/2"		F203	14-1/4"
96 - 128	OH204	16-1/2"		F204	18-1/4"

OH200 Series wall cut-outheight: 16-1/4".....depth:3-7/8" OF200 Series overallheight: 17-3/4".....depth:2-1/2"



CM800 Emergency Call System • Rev. 18 - 4/2022

Features

- For use in general alarm applications
- Low power drain and shockproof construction

Description

The BE007 DC Corridor Bell is for use in general alarm applications and is UL^{\circledR} Listed.

The corridor bell produces a long, continuous ringing sound and features low power drain and shockproof construction. The corridor bell is supplied complete with plate and is ideally suited for general alarm applications of medium ambient level.

Specifications

Bell Size: 6"
Diameter: 6"
Depth: 2.875"
Amps: 0.062
VA: 1.5
dB at 10': 92

Listings



UL® 464 Listed



BE007 DC Corridor Bell

Required Components

CM800 Emergency Call System SF117-series or SF118-series Emergency Call Stations PK601A DC Power Supply SS106 Transformer



DS100 Door Monitoring and CM800 Emergency Alarm Systems • Rev. 16 - 4/2022

Features

- Automatic Tone Off reset
- Reliable and rugged design

Description

The IR019B Remote Tone Speaker provides remote tone annunciation when connected directly to a PK2019A Power and Control Unit, and in parallel with a TekTone[®] CM800-series or DS100-series Annunciator Panel.

The tone speaker features a momentary contact Tone Off button for tone silencing. Depressing the Tone Off button silences the tone at all IR019B locations. The Tone Off light remains illuminated while tone-silencing is enabled. When the emergency initiating device has been reset, the Tone Off will automatically reset.

Specifications

Dimensions: 4.5"H × 4.5"W

 $(115 \text{ mm} \times 115 \text{ mm})$

Finish: Satin brushed stainless steel

Controls: Individual replaceable push button with

self-wiping contacts

Indicators: 28 volt red light Speaker/Mic: 45-ohms, 2.5"

Connections: Pigtails

Housing: Standard dual-gang electrical box



IR019B Remote Tone Speaker

Required Components

CM800 Emergency Call System

or

DS100 Door Sentry & Emergency Alarm System

PK2019A Power and Control Unit

SS106 Transformer



CM800 Emergency Call System • Rev. 15 - 4/2022

Features

- Excellent visibility
- Audible call indication
- Easy bulb replacement
- Durable construction

Description

The LI118B and LI123B Corridor Lights provide both visual and audible indication of any type of call. Models may be used with an emergency call system or in any application where this type of call indication is needed.

The standard mounting plate accommodates both models and features an easily removable white translucent cover for bulb replacement.

Specifications

Dimensions: $5"H \times 6.75"W \times 4.5"D$

 $(127 \text{ mm} \times 171 \text{ mm} \times 117 \text{ mm})$

Bulb: Type 1829, 28V, min. BAY

AC Buzzer: Type 123A-G5, 24 VAC, 160 mA DC Buzzer: Type 118-G1, 24 VDC, 40 mA

Power: LI118B: 24 VDC, 80 mA

LI123B: 24 VAC, 200 mA

Finish: Translucent white plastic cover mounted

on a flame retardant (UL 94V-0) plastic

panel

Mounting: Fits standard dual-gang box and ring. Min-

imum depth of box must be no less than

1.75"



LI118B, LI123B Corridor Lights

Required Components



LI381 Corridor Light and LI382 Corridor Zone Light IL518 Specification Sheet

Tek-CARE Nurse Call and CM800 Emergency Call Systems • Rev. 22 - 4/2022

Features

- · Snap-in lens
- · Easy bulb replacement
- Flame retardant HIPS 30 plastic panel
- · Excellent visibility

Description

The LI381 Corridor Light and LI382 Corridor Zone Light provide visual indication of calls when used with a nurse call system, emergency call system, or similar application. Emergency calls are indicated by the rapid flashing of the LI381 Corridor Light associated with the calling station. Normal calls produce a steady illumination.

The LI382 Corridor Zone Light indicates an emergency call by the rapid flashing of the red-covered bulb associated with the zone or area from which an emergency call has been placed. Normal calls are indicated by a steady illumination of the white bulb. If an emergency and normal call are placed in the same zone at the same time, the red covered bulb connected to the emergency station will flash rapidly, while the white bulb associated with the normal call will maintain a steady illumination.

The standard mounting plate accommodates both models and features an easily removable white flame-retardant translucent polystyrene plastic lens for bulb replacement.

Listings



UL® 1069 Listed; UL® File Number E71599.

Specifications

Dimensions: 4.56"H × 4.56"W × 3.3"D

 $(115 \text{ mm} \times 115 \text{ mm} \times 84 \text{ mm})$

Bulbs: #1829 28V 70 mA

Power: LI381: 24 VDC or VAC, 51 mA

LI382: 24 VDC or VAC, 102 mA

Finish: White flame retardant translucent polystyrene

plastic lens mounted on a flame-retardant (UL®

94V-0) plastic panel

Housing: Fits either standard dual-gang box and ring or

single-gang box and ring



LI381 Corridor Light & LI382 Corridor Zone Light

Required Components

Tek-CARE® NC110, NC150, NC200 or NC300II/III Nurse Call System

Tek-CARE® 500 Wireless Emergency Call System with NC50xES-series remote receiver



Tek-CARE Nurse Call and CM800 Emergency Call Systems • Rev. 8 - 5/2023

Features

- Long lasting LEDs
- No bulb replacement needed
- Plug-in connector supplied
- Flame retardant plastic panel

Description

The LI382LED Corridor Zone Light provides visual indication of calls when used with a nurse call system, emergency call system, or similar application.

The LI382LED Corridor Zone Light indicates an emergency call by the rapid flashing of the two red LED bulbs associated with the zone or area from which an emergency call has been placed. Normal calls are indicated by a steady illumination of the two white LEDs. If an emergency and normal call are placed in the same zone at the same time, the red LEDs connected to the emergency station will flash rapidly, while the white LEDs associated with the normal call will maintain a steady illumination.

The standard mounting plate features both single- and dualgang mounting options.

Required Components

Tek-CARE® NC110, NC150, NC200

or

Tek-CARE300II/III Nurse Call System

Tek-CARE®500 Wireless Nurse Call System with

NC50xES-series remote receiver

CM800 Emergency Call System with CM800-series speaker


panel

Listings



UL® 1069 Listed; UL® File Number E71599.





LI382LED Corridor Zone Light

Specifications

Dimensions: $4.8"H \times 5.0"W \times 2.75"D$

 $(122 \text{ mm} \times 127 \text{ mm} \times 70 \text{ mm})$

LEDs: 2V 20 mA per LED

Power: 24 VDC

Finish: Base is flame-retardant (UL® 94HB)

plastic. Lens is flame retardant translucent

polycarbonate plastic

Housing: Fits standard single- or dual-gang box with

single- or dual-gang ring



CM800 Emergency Call System • Rev. 19 - 5/2022

Features

- Single-gang mounting
- 2 or 4 pole switches
- Flame retardant (UL 94V-0) plastic panel
- Highly visible emergency labeling
- May use with central annunciator, or for local alarm functions

Description

The SF117-series Emergency Call Switch is available in two models and features a rugged, long-life, positive-acting switch mounted on a durable flame retardant (UL® 94V-0) plastic panel. Signaling an emergency requires just a short pull in any direction on the 6′ long nylon cord. The signal cannot be canceled except at the point of origin. The SF117/2C provides two circuits to operate a separate visual and audible signal. The SF117/4C provides two additional circuits that may be used to operate additional signaling devices as needed.

Specifications

Dimensions: 4.5"H × 2.75"W × 1.5"D

 $(114 \text{ mm} \times 70 \text{ mm} \times 38 \text{ mm})$

Panel: Flame retardant (UL 94V-0) plastic

Switch: SF117/2C: DPDT

SF117/4C: 4PDT

Connections: Wire leads

Mounting: Standard single-gang electrical box

Legend: Pad-printed EMERGENCY



SF117/2C, SF117/4C Emergency Call Switch

Required Components

Standalone:

SS106 Transformer

LI381 or LI123B Corridor Light

System:

SF118/2C, SF118/4C Emergency Call Station IL576 Specification Sheet

Tek-ENTRY Apartment Entry Systems • Rev. 12 - 4/2022

Features

- Call-placed indicator
- Call cancellation only at point of origin
- Flame retardant (UL® 94V-0) plastic faceplate
- Contacts to signal dome light, and buzzer or bell

Description

The SF118C Emergency Switch is available in two models. Both models feature a rugged, long-life, positive-acting switch mounted on a flame retardant (UL® 94V-0) plastic faceplate marked **EMERGENCY** that includes a red LED. Signaling an emergency requires just a short pull in any direction on the 6' long nylon cord. The signal cannot be canceled except at the point of origin. The SF118/2C provides two contacts, one to signal a dome light and master station, and one to signal a buzzer or DC bell. The SF118/4C provides two additional contacts that may be used to operate additional signaling devices as needed.

Specifications

Dimensions: 4.5"H × 2.75"W × 1.5"D

 $(114 \text{ mm} \times 70 \text{ mm} \times 38 \text{ mm})$

Switch: SF118/2C: PDT

SF118/4C: PDT

Construction: Switch and lamp are ,ounted to a flame

retardant (UL® 94V-0) plastic faceplate

Call-Placed Red LED

Light:

Connections: Wire leads

Mounting: Standard single-gang electrical box



SF118/2C, SF118/4C Emergency Call Station

Required Components



CM800 Emergency Call System • Rev. 8 - 4/2022

Features

- Simple, flexible operation and install
- Flame retardant (UL® 94V-0) plastic faceplate
- Sits standard single-gang electrical box
- Visual indication of activation

Description

The SF154B Emergency Call Switch features a push-button switch with DPDT (double-pole double-throw) contacts which are available via wire pigtail. The switch comes prewired with both normally open terminals available individually.

The switch has a mechanical eye arrangement inside, which provides for positive indication of activation without the need for external power. The switch features push-on pushoff operation. The SF154B is designed as a single-gang (UL® 94V-0) plastic panel that fits a standard single-gang electrical box.

Specifications

Dimensions: 4.5"H × 2.8"W × 1.5"D

 $(114 \text{ mm} \times 72 \text{ mm} \times 39 \text{ mm})$

Construction: Flame retardant (UL® 94V-0) plastic face-

plate

Housing: Single-gang ring or box



SF154B Emergency Call Switch

Required Components

CM800 Emergency Call System LI381 Corridor Light SS106 Transformer



DS100 Door Monitoring and CM800 Emergency Alarm Systems • Rev. 17 - 4/2022

Features

- · General purpose power and control unit
- Three levels of tone volume

Description

The TekTone® PK2019A Power and Control Unit is a general purpose power and control unit used with the CM800 Emergency Call System and the DS100 Door Sentry & Emergency Alarm System.

The PK2019A provides tone signal, tone silencing, tone silenced indication, auxiliary signal relay, and 24 VDC for accessory device operation. The PK2019A also provides three levels of tone volume control.

Specifications

Dimensions: 5.5"H × 3.12"W × 2"D

 $(140 \text{ mm} \times 80 \text{ mm} \times 51 \text{ mm})$

Power: 16 VAC 30 VA max Output: 1 Amp. maximum


Tone Speaker: 45 ohms (up to 3 in parallel)

Tone Off 0.04 Amp. (up to 3 in parallel)

Lamp:

Connections: Plug-in

Construction: Flame retardant (UL® 94V-0) plastic



PK2019A Power and Control Unit

Required Components

CM800 Emergency Call System

or

DS100 Door Sentry & Emergency Alarm System

SS106 Transformer



CM800 Emergency Call System and Tek-ENTRY Apartment Entry Systems • Rev. 8 - 12/2022

Features

- Low voltage operation
- · Reliable alternate power supply
- · Integrated circuit design
- · Easy installation

Description

The PK124K Battery Backup Kit provides continuous battery charging so that if power to system equipment is interrupted, standby operating power is provided for up to approximately 6 hours. (Time may vary depending on system size and usage.)

The PK124K kit includes a transformer, a battery charger and two batteries—all preinstalled in a 19-gauge cold-rolled steel housing. Knockouts are included on all sides except the lid, to allow connection of electrical conduit from any direction. In addition, the lid has a knockout which can be used to install an optional key lock. The enclosed singlegang electrical junction box is galvanized steel with a stainless steel cover plate.

TekTone systems supported by the PK124K include the DS100 Door Sentry & Emergency Alarm System, the CM800 Emergency Call System, Tek-ENTRY Apartment Entry Systems, and the Tek-SAFE Area of Rescue Assistance System.

Required Components

CM800 Emergency Call System
DS100 Door Sentry & Emergency Alarm System
Tek-ENTRY® Apartment Entry Systems
-or-

Tek-SAFE® Area of Rescue Assistance System

Optional Components

Mier BW3000 Offset Cam Lock, or equivalent



PK124K Battery Backup Kit

Specifications

Dimensions: 11.75"H × 11.75"W × 3.75"D

 $(300 \text{ mm} \times 300 \text{ mm} \times 96 \text{ mm})$

Connections: Screw terminals (on PK124)
Construction: 19 gauge, cold-rolled steel
Transformer: 24 VAC, 30 VA (SS106)

Storage: Two 12 VDC batteries (BA001)

Mounting: Surface



Tek-CARE Nurse Call Systems • Rev. 0 - 10/2022

Features

- Tappable at 8, 16, or 24 VAC
- UL® Listed Class 2 transformer
- Pre-stripped pigtails for primary connections
- Screw terminals for secondary connections
- Surface mounted or via a standard 1/2" knockout on an electrical box

Description

TekTone's SS106 Class 2 Transformer offers a compact, easy-to-install low voltage AC power source for use with various TekTone Tek-CARE systems. The SS106 Transformer is a UL Listed Class 2 transformer and will safely take itself offline when overheated.

The transformer is constructed for easy surface installation or in a standard 1/2" knockout, and may be used in plastic or metal boxes. Primary wire connections are made using the pre-stripped pigtails and ground wire; secondary connections are made using screw terminals.

Optional Components

Various Tek-CARE Systems, including:

CM800, DS100, NC110, NC150, and NC200 Nurse Call Systems $\,$



SS106 Transformer

Specifications

120 VAC primary 8 VAC 20 VA, 16/24 VAC 30 VA secondary

Dimensions

Faceplate: 1.25"H × 5.875"W

 $(31.8 \text{ mm} \times 149 \text{ mm})$

Case width: 0.9375"

Case depth: 1.4375"

(35 mm)

(24 mm)

Latch opening: 1.375"

(35 mm)

Note: The SS106 is found in the power and control assembly; IH151NK and the battery back-up assembly; PK124K.



Apartment Entry and Emergency Call Systems • Rev. 15 - 4/2022

Features

- Easy installation
- Low voltage operation
- Multiple applications
- · Precision engineering

Description

The PK601A is a 24 VDC power supply designed to power auxiliary signaling devices used in TekTone emergency call systems. The unit provides a filtered 24 VDC output rated at 1 amp.

Although specifically designed for use with emergency call systems, the PK601A may also be used as a DC silent door opener adapter in TekTone apartment entrance systems.

Specifications

Dimensions: $5"H \times 2.37"W \times 2.25"D$

 $(127 \text{ mm} \times 60 \text{ mm} \times 57 \text{ mm})$

Construction: Quality electronic components moun-

ted on a PC board encased in a rugged

extruded aluminum housing

Connections: Screw terminals

Mounting: Surface
Output voltage: 24 VDC
Output 1 Amp

Current:

Power: 16 VAC, 30 VA



PK601A 24 VDC Power Supply

Suggested Uses

Tek-CARE®500 Wireless Nurse Call System

NC50xES-series Remote Receiver

LI381, LI382 or LI382LED Dome Lights

CM800 Emergency Call System

BE007 DC Corridor Bell

PK612A Lamp Flasher

Tek-ENTRY Apartment Entry System

LI404B Strobe

PK205 Intercom Amplifier



CM800 Emergency Call System • Rev. 16 - 4/2022

Features

- DC operation
- Easy installation
- Low power requirement

Description

The PK612A Lamp Flasher is a light-duty lamp flasher for DC use. It is designed for emergency call annunciators or similar use where continuous operation is not necessary.

Specifications

Dimensions: $5"H \times 2.37"W \times 2.25"D$

 $(127 \text{ mm} \times 60 \text{ mm} \times 57 \text{ mm})$

Construction: Rugged extrided aluminum case housing

quality electronic components on a prin-

ted circuit board

Connections: Screw terminals

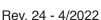
Mounting: Surface
Power: 24 VDC
Duty: Light
Load Current: 1 Amp



PK612A Lamp Flasher

Required Components

CM800-series Annunciator PK601A 24 VDC Power Supply PK2019A Power & Control Unit SF117/2C or SF117/4C Emergency Call Switch SS106 Transformer





Housings Reference Chart

NOTES:

- 1. For SF-series emergency switches, use single-gang ring, or single-gang ring and dual-gang box.
- 2. For LI-series dome lights, use dual-gang ring (or dual-gang ring and box).
- 3. For AM- and CM-series apartment panels, see specification sheets.
- 4. For IR300-series nurse call stations, use Steel City #3GC and #H3BD or exact equivalent.
- 5. For IR150B-series, use Steel City #3GC and #H3BD. If space is limited, use ARC-CO #2GBD and #3GC.
- 6. For IR150SS Station, use OH600 flush housing mounted horizontally.
- 7. The last two digits of frame and housing model numbers indicate the number of gangs (i.e., panel capacity). Exceptions: IH101, IH103, OH600, OH601.
- 8. Attach the IH103 mounting plate to a finished wall, single-gang box, dual-gang box or square masonry box.

Model #	IH101 back box (flush)	IH103 plate (flush)
IR103E	×	×
IR104E	×	×
IR105E	×	×
IR203E		×
IR204E		×
IR205E		×
IR207B	IR207B use standard dual-gang electr	

Dimension and Finish Chart—Housings and Frames

Flush Mount Housings					
Model#	Overall Width	Wall Cutout Width	Overall Height	Wall Cutout Height	Overall Depth
IH101	4"	4-1/4"	5-1/2"	5-3/4"	1-3/4"
IH103	4-9/16"	n/a	5-7/8"	n/a	1/16"
OH150	5-1/4"	4-1/2"	12-5/8"	11-5/8"	3-3/4"
OH191	4-3/8"	4-1/2"	17-1/8"	17-1/4"	3-1/2"
OH192	8-3/8"	8-1/2"	17-1/8"	17-1/4"	3-1/2"
OH193	12-3/8"	12-1/2"	17-1/8"	17-1/4"	3-1/2"
OH194	16-3/8"	16-1/2"	17-1/8"	17-1/4"	3-1/2"
OH201	5-3/8"	4-1/2"	16-7/8"	16-1/4"	3-7/8"
OH202	9-3/8"	8-1/2"	16-7/8"	16-1/4"	3-7/8"
OH203	13-3/8"	12-1/2"	16-7/8"	16-1/4"	3-7/8"
OH204	17-3/8"	16-1/2"	16-7/8"	16-1/4"	3-7/8"
OH600	4"	4-1/4"	10-3/16"	10-3/8"	1-13/16"
OH601	4"	4-1/4"	16-1/16"	16-1/4"	1-13/16"

Surface	Mount Fr	ames	
Model #	Width	Height	Depth
OF191S	6-1/4"	19"	2-1/4"
OF192S	10-1/4"	19"	2-1/4"
OF193S	14-1/4"	19"	2-1/4"
OF194S	18-1/4"	19"	2-1/4"
OF195S	22-1/4"	19"	2-1/4"

Flush Mount Frames			
Model #	Width	Wall Cutout	
0F191	6-1/4"	-	
0F192	10-1/4"	-	
0F193	14-1/4"	-	
0F194	18-1/4"	-	
Height:	19" (overall)		
Depth:	7/8"		
OF201	6-1/4"	4-1/2"	
OF202	10-1/4"	8-1/2"	
OF203	14-1/4"	12-1/2"	
OF204	18-1/4"	16-1/2"	
Height:	17-3/4" (overall)		
Cutout:	15-7/8"		
Depth:	2-1/2"		